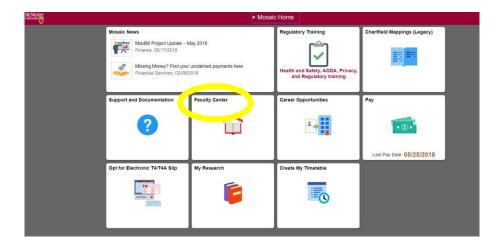
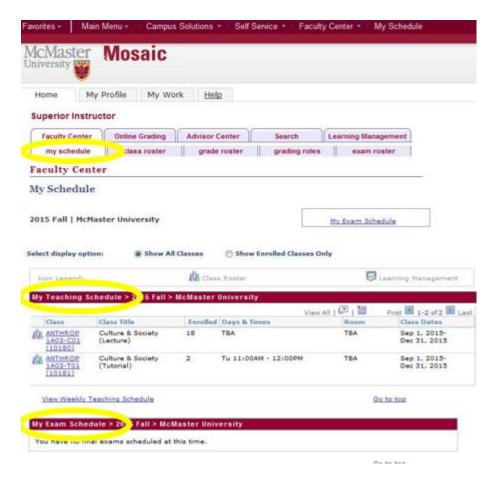
Faculty Center-My Schedule



- 1. Login to Moasic, if you are not logged in already.
- 2. Click on the **Faculty Center** tab.

Alternately you can navigate to the Faculty Center by Clicking Main Menu > Campus Solutions > Self Service > Faculty Center > My Schedule



- 3. The My Schedule tab will include the following:
 - A. My Teaching Schedule lists the classes with the class number (5 digit number located below the class name, yellow arrow), date, time and location that you are teaching

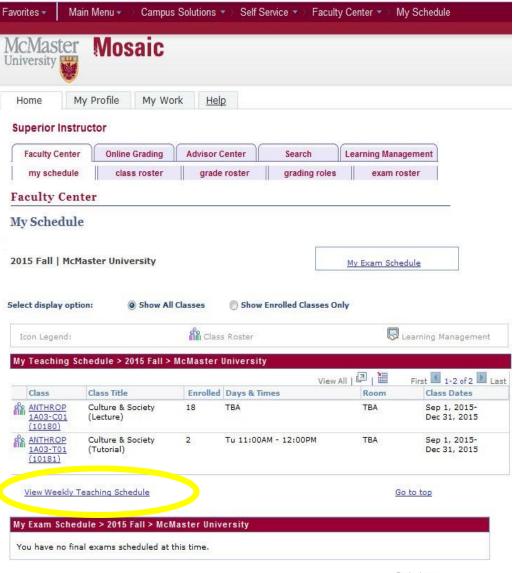


B. My Exam Schedule – lists your scheduled exam

My Exam S	chedule >	2014 Fall	> McMas	ter Univers	ity					View All	[D] #	First 🖁	1 of 1 Las
Exam Period	Class	Course Name	Exam Type	Sequence Number	Exam Date	Day of Week	Exam Start Time	Exam Duration	Exam Room	in Exam	students in the	# of students in the Combination	Last Updated
December	ANTHROP 1A03-1 (10285)	Culture & Society	Regular	1	January 21, 2015	Wednesday	2:00PM	120 Minutes	TEST ROOM	0	0	-	January 10, 2015

How to View Weekly Teaching Schedule

Click the link View Weekly Teaching Schedule under My Schedul,,e to see a calendar view of your schedule. Alternatively, you can also click the My Exam Schedule button to view the schedule

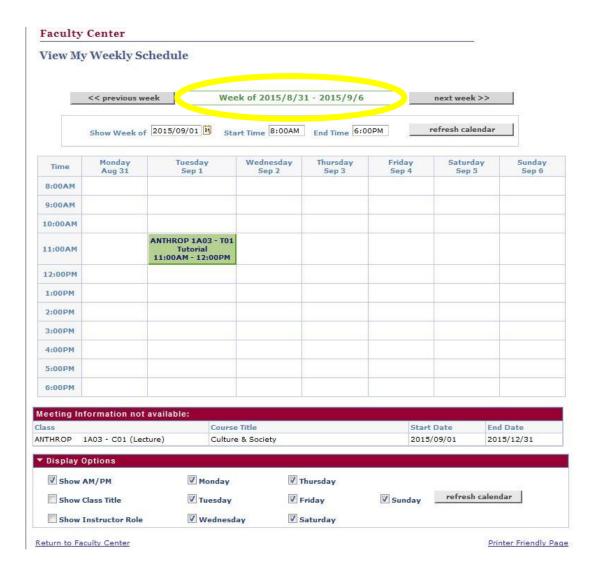


Go to top

View My Weekly Schedule

Shows a calendar view of your schedule. This is Printable.

*****Please note that the weekly view is for a specific week. If you are teaching classes or labs taught every other week, you may need to scroll to another week to see them on the schedule. To view another terms schedule, please adjust the date accordingly.



- b) **My Schedule** Will list, in a grid (or in a calendar format), the details of your teaching schedule such as the day(s) of the week, time and location of each specific class. You will also find the **Class Number** here which you may need for grading.
- c) **Exam Schedule** same as above except for examinations.
- d) **Exam Questionnaire** allows you to identify details about your exam which are important to the Scheduling Office.
 - 1. <u>Login</u>, if you are not logged in already.
 - 2. Click on the **Faculty Center** tab.

Alternately you can navigate to the Faculty Center by Clicking Main Menu > Campus Solutions > Self Service > Faculty Center > My Schedule

- 3. The **My Schedule** tab will include the following:
 - C. My Teaching Schedule lists the classes with the class number (5 digit number located below the class name), date, time and location that you are teaching

- My Exam Schedule – lists your scheduled exams

